JUND

THE ULTIMATE FISHING EXPERIENCE

2024 CATALOG

1775 ROVENTURE

ALUMINUM AND FIBERGLASS BOATS



F.I.S.H. stands for four premium attributes found on all Lund[®] boats. From initial design to finished product, these principles guide our boat builders to create fishing boats that have earned a reputation for quality, performance, and fishability.



FIT AND FINISH

E

Pairing meticulous craftsmanship with unwavering attention to quality and aesthetics



INNOVATION

Pushing the boundaries of what's possible from engineering to onthe-water performance





SAFETY

Durability and design combine to ensure a smooth, safe ride



More than 75 years of experience building the most respected boats on the market



BUILT BY ANGLERS FOR ANGLERS

For over 75 years, Lund has built rock-solid boats that can endure what nature can dish out. Lund offers boats of legendary quality that will exceed your expectations no matter what your goal is—from fishing and hunting, to working and playing.



CORE FISHING

4
5
6
8
10
12
13
14
16
18
20

BASS & CRAPPIE

Pro-V Bass XS	22
Renegade	24

FISHING & SPORT

Adventure	26
Crossover XS	28
Impact XS SS	29
Impact XS Sport	30

UTILITY & HUNTING

Alaskan	32
Predator	34
WC	36
SSV	37
Jon	38

EXTRAS

SportTrak™	40
Trailers	41
Color Chart	42
Warranty	44
Bassmaster Classic	45
Lund® Gear	46
Veer Boats	47

CORE FISHING BARON 2275

This fishing boat has more of everything—storage, fishing features, power and seating—which translates to more fish in the boat and family fun on the water.





22' 9" Length	400 Max HP	
<u> </u>		
102"	10'	
Beam	Max Rod Storage	
2,950 lbs. / 12 people	70 gal	
Max Capacity	Fuel	
4	25"	
Seats	Transom Height	

Bow 25"/9 gal, Aft 38"/24 gal Livewell

189

Image shown: 2275 Baron in Heritage Red / Silver Stone with standard graphics and optional raised chrome logo



CORE FISHING

FIBERGLASS

TYEE GL


As a premium fishing and family-pleasing machine, the fiberglass Tyee GL balances professional angling features with recreational amenities to satisfy the whole crew.



18' 9"	200
Length	Max HP
102"	7'
Beam	Max Rod Storage
1,900 lbs. / 8 people	41 gal
Max Capacity	Fuel
3	25"
Seats	Transom Height

Livewell

Image shown: 189 Tyee GL in White / Gunmetal with raised chrome logo



- 1. Optional ski pylon
- 2. Optional comfort bow cushions
- 3. Center rod storage





This family favorite combines ample storage, lots of seating and loads of fishing features in roomy, comfortable boats for those that love fishing and fun.



Image shown: 1875 Tyee in Cobalt Blue / Silver Stone with premium graphics and raised chrome logo



250 Max HP

50 gal ^{Fuel}

25"

Max Rod Storage

Transom Height

9'

2075

20' 8" Length

99.5" Beam

2,350 lbs. 9 people Max Capacity

4 Seats

Bow 25"/9 gal Aft 38"/24 gal Livewell

ERCURY



1975

19' 10"	225
Length	Max HP
98"	9'
Beam	Max Rod Storage
2,150 lbs. 9 people Max Capacity	40 gal Fuel
3	25"
Seats	Transom Height

Bow 25"/9 gal Aft 38"/24 gal Livewell

1875

18' 10" Length	200 Max HP
98"	8'
Beam	Max Rod Storage
1,950 lbs. 8 people Max Capacity	40 gal Fuel
3	25"
Seats	Transom Height
_	-

Bow 25"/9 gal Aft 38"/24 gal Livewell

Image shown: 1975 Tyee in Heritage Red / Black with premium graphics and raised black logo

情况推动



- 1. Optional suspension seat
- 2. Added storage capacity below aft jump seats
- **3.** In-floor lockable rod storage holds 10 rods: (4) 8', (6) 7' 6"



PRO-V 2175 | 2075 | 1975 | 1875

Since its debut over 35 years ago, the Lund® flagship fishing boat has set the standard for big-water angling. Now with an upgraded console, integrated jump seats and more usable space, the redesigned Pro-V is tougher and more comfortable than ever.



Image shown: 2175 Pro-V in Heritage Red / Silver Stone with premium graphics and raised red logo



400

11'

Max HP

65 gal _{Fuel}

25" Transom Height

Max Rod Storage

2175

21' 10" Length

102" Beam

2,200 lbs. 9 people Max Capacity

Seats

Bow 28"/14 gal Aft 44"/31 gal Livewell







20' 10" Length	300 Max HP
102"	10'
Beam	Max Rod Storage
2,100 lbs. 9 people Max Capacity	62 gal ^{Fuel}
4 Seats	25" Transom Height

Bow 28"/14 gal Aft 44"/31 gal Livewe





1975

19' 10"	225
Length	Max HP
100''	10'
Beam	Max Rod Storage
2,000 lbs. 8 people Max Capacity	51 gal ^{Fuel}
4	25"
Seats	Transom Height

Bow 28"/14 gal Aft 44"/31 gal Livewel

1875

18' 11'' Length	200 Max HP
100"	9'
Beam	Max Rod Storage
1,800 lbs. 8 people Max Capacity	51 gal Fuel
3	25"
Seats	Transom Height
-	-

Bow 28"/14 gal Aft 44"/31 gal Livewel

Image shown: 1875 Pro-V in Cobalt Blue / Silver Stone with standard graphics and optional raised chrome logo





- 1. Massive bow and aft livewells with pumpout
- 2. Command console with mounting space for dual locators
- 3. Lockable 3-tiered center rod storage







400 Max HP

65 gal ^{Fuel}

25" Transom Height

Max Rod Storage

9'



202

20' 2" _ength	300 Max HP	
1 02" Beam	9' 6" Max Rod Storage	_
2,050 lbs. 8 people Max Capacity	50 gal _{Fuel}	_
4 Geats	25" Transom Height	_

Bow 24"/9.5 gal Aft 46"/24.5 gal




189

18' 9" Length	200 Max HP
102"	8'
Beam	Max Rod Storage
1,900 lbs. 6 people Max Capacity	41 gal ^{Fuel}
3	25"
Seats	Transom Height
_	-

Bow 24"/12 gal Aft 46"/22 gal Livewell

Image shown: 189 Pro-V GL in Gunmetal / Black wtih raised black logo



- 1. Aft jump seats (202)
- 2. Command console
- Aft 51"/33 gallon ProLong Plus Livewell/Baitwell (219)

NIND

PRO-V **MUSKY XS**

2075 | 1875

The Pro-V Musky features massive casting decks, custom musky-lure storage and generous rod storage so you can land the ultimate trophy.

VIDEO WALK-THROUGH

Image shown: 1875 Pro-V Musky in Arctic White with optional raised black logo



2075

20' 10"	250
Length	Max HP
96"	10'
Beam	Max Rod Storage
1,800 lbs. 5 people Max Capacity	49 gal _{Fuel}
2 + 1 bike	25"
Seats	Transom Height

Aft 36"/28 gal Livewel



1875


18' 9"	250
Length	Max HP
96"	9'
Beam	Max Rod Storage
1,650 lbs. 5 people Max Capacity	39 gal _{Fuel}
2 + 1 bike	25"
Seats	Transom Height

Aft 36"/28 gal Livewe









FISHERMAN

Built tough for big water and the big fish that live there, the Fisherman is a rock-solid, fishing-first boat with a wide-open cockpit, massive storage for rods and tackle and wide gunnels for mounting downriggers.

VIDEO WALK-THROUGH





2075

2

Livewel

20' 10" 18' 10" 150 200 Max HP Length Max HP Length 99" 99" 8' 2" 10' Max Rod Storage Max Rod Storage Beam Beam 1,950 lbs. 2.200 lbs. 40 gal 32 gal 9 people 8 people Fuel Fuel Max Capacity Max Capacity 25" 25" 2 Transom Height Seats Transom Height Seats Aft 35"/18 gal Aft 35"/18 gal

Livewell

Image shown: 2075 Fisherman in Arctic White / Silver Stone with standard graphics

1875

- 1. Command Console with cup holder and room to mount electronics
- 2. Dual flip-up jump seats for added crew capacity
- 3. Bow deck rod and tackle storage



PRO GUIDE 2075 | 1875 | 1775

The finest tiller-drive fishing boats on the market, the Pro Guide family offers precise control, roomy interiors and the fishing features to bring success to any fishing adventure.



Image shown: 1775 Pro Guide in Cobalt Blue / Silver Stone with standard graphics



2075

20' 9" Length

93" Beam

2,00 lbs. 6 people Max Capacity

3

Seats

Livewell







1875

18' 10"

Length

93"

3

Seats

Livewell

Beam

1,650 lbs.

6 people

Max Capacity

	-	T	T		
	300		9	•	100
1	4	-	de.		

Bow 27"/11 gal Aft 42"/22 gal

90 Max HP

35 gal

Fuel

25"

Max Rod Storage

Transom Height

9'

17' 10"	75
Length	Max HP
87"	7' 5''
Beam	Max Rod Storage
1,400 lbs. 6 people Max Capacity	21 gal ^{Fuel}
2	20"
Seats	Transom Height
Aft 37"/16 gal	

Livewell

Image shown:: 2075 Pro Guide in Arctic White / Silver Stone with premium graphics and raised chrome logo



- **1.** Versatile aft deck features a large livewell and deep storage
- 2. In-deck bow storage holds anything you need (1775 shown)
- **3.** Starboard locker adds storage for 5 additional rods (1875/2075)



250 Max HP

9' 6" Max Rod Storage

> 43 gal Fuel

25" Transom Height

Bow 27"/11 gal Aft 42"/22 gal

REBEL XL



The ultimate 16-foot fishing boat brings features of the larger Lund[®] boats into a more compact, affordable package for fishing fanatics.



Image shown: 1650 Rebel XL SS in Heritage Red with standard graphics



90 Max HP

19

Fuel 20"

7' 6" Max Rod Storage

Transom Height

SPORT

16' 7" Length 85"

Beam 1,350 lbs.

6 people Max Capacity

3 Seats

Bow 37"/16 gal Livewell





SS

16' 7"	75
Length	Max HP
85"	7' 6''
Beam	Max Rod Storage
1,350 lbs. 6 people Max Capacity	19 Fuel
3	20"
Seats	Transom Height
Bow 37"/16 gal	

Livewell



TILLER

16' 7" Length	60 Max HP
85"	7' 6"
Beam	Max Rod Storage
1,350 lbs. 6 people Max Capacity	19 Fuel
3	20"
Seats	Transom Height

Bow 37"/16 gal Livewell

Image shown: 1650 Rebel XL Sport in Arctic White with standard graphics



- 1. Add versatility with optional aft platform flip seats
- 2. Command console with multifunction gauges
- **3.** Aerated 16-gal. bow livewell with bait bucket holder









LUND

Designed to fish, the Angler is small enough for shallow coves but sized right to handle big water as well. Available in Tiller, SS (side console), and Sport (full windshield) versions.



Image shown: 1650 Angler Sport in Heritage Red with standard graphics



SPORT


16' 5" Length

80.5" Beam

1,250 lbs. 5 people Max Capacity

2 Seats

Bow 37"/16 gal Livewell





- 1. Command console (Sport shown)
- 2. Aft fuel storage with removable 6 .5 gallon tank (optional 2nd tank)
- 3. 16-Gallon, 37" bow livewell





Image shown: 1650 Angler Tiller in Cobalt Blue with standard graphics

60 Max HP

Port: 8' 9" Starboard: 7' 6" Max Rod Storage

Portable: 6.5 gal (Optional 2nd tank) Fuel

20" Transom Height



SS

6' 5" ength	50 Max HP
9 0.5" eam	Port: 8' 9" Starboard: 7' 6" Max Rod Storage
,250 lbs. people fax Capacity	Portable: 6.5 gal (Optional 2nd tank) ^{Fuel}
eats	20" Transom Height

Bow 37"/16 gal Livewell



TILLER

16' 5"	50
Length	Max HP
80.5" Beam	Port: 8' 9" Starboard: 7' 6" Max Rod Storage
1,250 lbs.	Portable: 6.5 gal
5 people	(Optional 2nd tank)
Max Capacity	^{Fuel}
2	20"
Seats	Transom Height

Bow 37"/16 gal Livewell



FURY SS | TILLER

VIDEO WALK-THROUGH

Image shown: 1600 Fury SS in Arctic White with standard graphics

The no-nonsense Fury is a favorite for its compact fishing functionality, available in tiller and sideconsole models. A roomy cockpit means ease of mobility and fishing, and the SportTrak[™] channel lets you mount accessories and use Lund's signature travel cover system.

m



1600 SS

16' 2" Length


73.5"

Beam 1,200 lbs. 5 people Max Capacity

2 Seats

Bow 35"/11 gal Livewell

LUND BU





40 Max HP

7' 6"

20"

Max Rod Storage

Transom Height

Optional





HP
■ Rod Storage
ional
som Height

Bow 35"/11 gal Livewell



1400 SS

14' 9"	30
Length	Max HP
69.5"	7'
Beam	Max Rod Storage
1,080 lbs. 4 people Max Capacity	Optional Fuel
2	20"
Seats	Transom Height

Bow 35"/11 gal Livewell



1400 TILLER

14' 9"	30
Length	Max HP
69.5"	7'
Beam	Max Rod Storage
1,080 lbs. 4 people Max Capacity	Optional Fuel
2	20''
Seats	Transom Height
Davy 751/11 mal	

Bow 35"/11 gal Livewell

Image shown: 1400 Fury Tiller in Cobalt Blue with standard graphics



- 1. Command console with optional windscreen
- 2. Bow storage compartments
- 3. Aerated bow deck livewell



BASS & CRAPPIE

PRO-V BASS XS

2075 | 1875

For the hardcore bass angler that prefers the agility of an aluminum boat, the Pro-V Bass brings it all to the table a quick hole shot, shallow-water ability, generous rod storage and massive deck space.



2075

20' 10" Length

96" Beam

1,800 lbs. / 5 p Max Capacity

2 +1 bike Seats

Aft 36"/28 gal Livewell







1875

	250 Max HP	
	10' Max Rod Storage	
people	49 gal _{Fuel}	
	25" Transom Height	

18' 9" Length	200 Max HP
96"	9'
Beam	Max Rod Storage
1,650 lbs. / 5 people Max Capacity	39 gal Fuel
2 +1 bike	25"
Seats	Transom Height

Aft 36"/28 gal Livewell

Image shown: 1875 Pro-V Bass XS in Cobalt Blue with standard graphics





- 1. Center rod storage holds up to 15 rods
- 2. Aft jump seat and storage
- **3.** Improved graph-mounting capability on command console



BASS & CRAPPIE

RENEGADE 1975 | 1875 | 1775

The Renegade is a multi-species Mod-V fishing machine with an industry-first four-seat cockpit (1875 & 1975), loads of rod and tackle storage, a massive bow deck, and a smooth, dry ride.



Image shown: 1875 Renegade in Cobalt Blue with charcoal graphics package and optional raised black logo



1975

19' 9" Length

95" Beam

1,500 lbs. 5 people Max Capacity

4 Seats

Aft 36"/28 gal Livewell





150 Max HP

10' 6"

32 Fuel

Max Rod Storage

20'' Transom Height



1875

18' 9" Length	115 Max HP
95"	9' 6"
Beam	Max Rod Storage
1,400 lbs. 5 people Max Capacity	32 Fuel
4	20"
Seats	Transom Height

Livewell



1775

17' 9"	90
Length	Max HP
95"	8' 1''
Beam	Max Rod Storage
1,225 lbs. 4 people Max Capacity	22 Fuel
2	20"
Seats	Transom Height

Aft 36"/28 gal Livewell

Image shown: 1975 Renegade in Black with red graphics package



- Expansive cockpit and aft deck seating (1875 & 1975)
- 2. Command console with multifunction gauges
- **3.** Lockable bow deck rod storage



FISHING & SPORT



Redesigned for 2024, the new Adventure brings everything you love about Lund® to the water—plus wood-free construction for a lifetime of durability and improved side storage for even more tackle and gear.

UPDATED FOR 2024

75 ROVENTURE



- (Sport shown)





1775 SPORT

17' 10" Length 87" Beam

1,400 lbs. 6 people Max Capacity

2 Seats

Aft 37"/23 gal Livewell

AR LUND OF THE

LUND

Image shown: 1775 Adventure Sport in Black with optional graphics upgrade

115
Max HP
7' 6'' Max Rod Storage

20 gal Fuel

20" Transom Height



1775 SS



115 Max HP
7' 6" Max Rod Storage
20 gal _{Fuel}
20" Transom Height





1675 SPORT

16' 10"	90
Length	Max HP
87"	7' 6"
Beam	Max Rod Storage
1,350 lbs. 6 people Max Capacity	20 gal Fuel
2	20"
Seats	Transom Height
Aft 37"/23 gal	

Aft 37"/23 gal Livewell

1675 SS

16' 10"	90
Length	Max HP
87"	7' 6''
Beam	Max Rod Storage
1 ,350 lbs. 6 people Max Capacity	20 gal ^{Fuel}
2	20"
Seats	Transom Height

Aft 37"/23 gal Livewell

FISHING & SPORT

CROSSOVER XS 1875 | 1775

A boat for everyone, the Crossover gives your family generous in-floor storage for wakeboards and skis in addition to the fishing features Lund[®] is known for.



1875

18' 10" Length	175 Max HP
95"	8' 6"
Beam	Max Rod Storage
1,800 lbs. 8 people Max Capacity	35 gal _{Fuel}
3	25"
Seats	Transom Height

Aft 38"/24 gal l ivewe



1775

17' 10"	150
Length	Max HP
95"	7' 6"
Beam	Max Rod Storage
1,750 lbs. 7 people Max Capacity	28 gal ^{Fuel}
3	25"
Seats	Transom Height

Aft 38"/24 gal Livewe







Image shown: 1875 Crossover XS in Black / Arctic White with blue graphics package and optional raised black logo



IMPACT XS SS

The Impact is one of our most popular boats for a reason it has the versatility to fish, play, and make every day a perfect memory. The SS version features a side console along with jump seats, lockable rod storage, and our legendary Deep-V hull to keep the ride smooth and dry.

VIDEO WALK-THROUGH





1875

18' 11''	150
Length	Max HP
96"	8' 6"
Beam	Max Rod Storage
1,800 lbs. 7 people Max Capacity	36 gal _{Fuel}
3	25"
Seats	Transom Height

Bow 27"/11 gal Aft 38"/24 gal

l ivewel

1775

17' 11" Length	125 Max HP
96"	8'
Beam	Max Rod Storage
1,700 lbs. 6 people Max Capacity	30 gal _{Fuel}
3	25"
	Transom Height

Bow 27"/11 gal Aft 38"/24 gal l ivewel

Image shown: 1875 Impact XS SS in Cobalt Blue / Silver Stone with premium graphics and raised black logo

FISHING & SPORT

IMPACT XS SPORT

2025 | 1875 | 1775

A full-width windshield, dual jump seats, ski pylon, and more fishing features than you can shake a walleye rod at make the Impact XS a family fishing and fun favorite.

Image shown: 1875 Impact XS Sport in Arctic White / Silver Stone with premium graphics and raised chrome logo



2025

20' 2" Length

96" Beam

2,000 lbs. 8 people Max Capacity

4 Seats

Livewell





1875

18' 11"	150
Length	Max HP
96"	8' 6''
Beam	Max Rod Storage
1,800 lbs. 7 people Max Capacity	36 gal Fuel
3	25"
Seats	Transom Height

Bow 27"/11 gal Aft 38"/24 gal Livewell



1775

17' 11" Length	125 Max HP
96"	8'
Beam	Max Rod Storage
1,700 lbs. 6 people Max Capacity	30 gal ^{Fuel}
3	25"
Seats	Transom Height

Bow 27"/11 gal Aft 38"/24 gal l ivewe

Image ahown: 2025 Impact XS in Blackout with optional raised black logo



- 1. Command console
- 2. Lockable center rod storage with tube organizers
- 3. Aft deck jump seats, sun pad (optional), and ski pylon (optional)



200 Max HP

8' 6" Max Rod Storage

> 46 gal Fuel

25" Transom Height

Bow 27"/11 gal Aft 38"/24 gal

UTILITY & HUNTING ALASKAN SPORT | SS | TILLER

New for 2024, the Alaskan features woodfree construction, updated consoles and livewells, improved rod storage, and increased horsepower capacity.



Image shown: 1875 Alaskan Tiller in Heritage Red with standard graphics







20' 10"	150
Length	Max HP
94"	8' 6''
Beam	Max Rod Storage
2,400 lbs. 7 people Max Capacity	29 gal ^{Fuel}
3	25"
Seats	Transom Height

Bow 40"/18 gal

5P	URT	

2075	SS	

Length	ISU Max HP
94" Beam	8' 6" Max Rod Storag
2,400 lbs. 7 people Max Capacity	29 gal Fuel
3 Seats	25" Transom Heigh

Bow 40"/18 gal Livewell



2075 TILLER

20' 10"	150
Length	Max HP
94"	8' 6"
Beam	Max Rod Storage
2,300 lbs. 7 people Max Capacity	29 gal Fuel
3	25"
Seats	Transom Height

Bow 40"/18 gal Livewell



1875 SPORT

8' 10''	115
Length	Max HP
90"	9'
Beam	Max Rod Storage
l ,700 lbs. 7 people Max Capacity	20 gal ^{Fuel}
2	20''
Seats	Transom Height
A & 701/15 mal	

Aft 38"/15 gal Livewell

1875 SS

18' 10" Length
90" Beam
1,700 lbs. 7 people
Max Capacity

Aft 38"/15 gal Livewell

Seats



- 1. Command console (SS shown)
- 2. Bow deck with optional multi-base (2075 only; shown in Fall Marsh)
- **3.** Aft deck livewell (1675 & 1875 only)





Image shown: 2075 Alaskan Sport in Arctic White with standard graphics



115 Max HP 9'

20 gal Fuel 20" Transom Height

Max Rod Storage



1875 TILLER

18' 10" Length	90 Max HP
90"	9'
Beam	Max Rod Storage
1,700 lbs. 7 people Max Capacity	20 gal _{Fuel}
2	20"
	Transom Height

Aft 38"/15 gal Livewell



1675 SS

16' 10"	90
Length	Max HP
90"	7'
Beam	Max Rod Storage
1,450 lbs. 6 people Max Capacity	20 gal ^{Fuel}
2	20"
Seats	Transom Height

Aft 38"/15 gal Livewell

1675 TILLER

16' 10"	75
Length	Max HP
90"	7'
Beam	Max Rod Storage
1,450 lbs. 6 people Max Capacity	20 gal ^{Fuel}
2	20''
Seats	Transom Height

Aft 38"/15 gal Livewell

UTILITY & HUNTING PREDATOR SS | CC | TILLER

All-welded and ready for anything, the durable and versatile Predator Side and Center Console boats are ready to fish, hunt and work as hard as you do.





Image shown: 1870 Predator SS in Metallic Blue with standard graphics

1870 CC

18'

Length

96"

2

Seats

Livewell

Beam

1,478 lbs.

7 people

Max Capacity

Bow 43"/23 gal





2070 SS

20'	150
Length	Max HP
96"	9' 6"
Beam	Max Rod Storage
1,762 lbs. 7 people Max Capacity	20 gal _{Fuel}
3	20"
Seats	Transom Height

Bow 43"/23 gal

Livewell



2070 CC

20'	150
Length	Max HP
96"	9' 6''
Beam	Max Rod Storage
1,762 lbs. 7 people Max Capacity	20 gal Fuel
2	20"
Seats	Transom Height

Bow 43"/23 gal Livewell



1870 SS

18'	90
Length	Max HP
96"	8' 6''
Beam	Max Rod Storage
1,478 lbs. 7 people Max Capacity	20 gal _{Fuel}
3	20"
Seats	Transom Height

Bow 43"/23 gal Livewell



90 Max HP

8' 6"

20 gal

Fuel

20"

Max Rod Storage

Transom Height

1870 TILLER

18' Length
96" Beam
1,574 lbs.
6 people Max Capacity

Bow 43"/23 gal Livewell

150 Max HP
9' 6" Max Rod Storage

PREDATOR ON LUNDBOATS.COM	



- 1. Command console with optional side mounted rod holder (CC shown)
- 2. Command console (SS shown)
- 3. Bow features 23-gallon livewell



1760 SS

17'

Length

85"

3

Seats

Beam

1,228 lbs. 5 people

Max Capacity

Bow 31"/18 gal Livewell



Image shown: 2070 Predator CC in Bright White with standard graphics





Max Rod Storage

Optional Fuel

20" Transom Height



75

Max HP

7' 6"

20 gal

Fuel

20"

Max Rod Storage

Transom Height





1760 TILLER

17'	60
Length	Max HP
85"	8' 6"
Beam	Max Rod Storage
1,209 lbs. 5 people Max Capacity	Optional Fuel
2	20''
Seats	Transom Height

Bow 31"/18 gal Livewell

1660 TILLER

16'	50
Length	Max HP
85"	7' 6"
Beam	Max Rod Storage
1,009 lbs. 4 people Max Capacity	Optional Fuel
2	20''
Seats	Transom Height

Bow 31"/18 gal Livewell

UTILITY & HUNTING



With a no-frills functionality, these smaller, easy-to-own Deep-V fishing boats are a popular choice for camping, hunting and fishing.



16

16' 2" **25** Max HP Length 72" 15" / 20"

Transom Height Beam

- 1,150 lbs. / 5 people Max Capacity
- 3 cross 2 modified split Seats

				1.1
2	-	100		100
1000				
C. Distance				14
0.0				e
			1000	

25 Max HP

15" / 20"

Transom Height

14

14' 6"

Length

69"

Beam

Seats

Max Capacity

1,000 lbs. / 4 people

2 cross 2 modified split

12

 2' 1''	15
_ength	Max HP
61"	15"
Beam	Transom Height

700 lbs. / 3 people Max Capacity

2 cross 2 modified split Seats

UTILITY & HUNTING



bass fishing.

Image shown: WC-14 in Heritage Red with standard graphics





Ideal for remote fish camps and general utility work, the SSV is great for transporting people and gear and for walleye, musky and



18

18' 4"	60
Length	Max HP
76"	20"
Beam	Transom Height

1,500 lbs. /7 people Max Capacity

2 cross 2 modified split Seats



16

l6' 2"	40
_ength	Max HP
72"	15" / 20"
Beam	Transom Height

1,100 lbs. (15")/5 people 1,200 lbs. (20")/6 people Max Capacity

2 cross 2 modified split

Image shown: SSV-16 in Heritage Red with standard graphics



- 1. Optional SS console allows for enhanced steering wheel control
- 2. Optional raised bow storage packs it all in (16 and 18 only)
- 3. Optional drop-in floor creates more casting room





The classic flat-bottomed riveted Jon boat is perhaps the most widely used boat worldwide, and Lund® takes pride in building jon boats that last.



Image shown: 1648M Jon in Dead Grass Green

0.00				1
-	1.1	1.1.1		
1.1.1	11.1	the second second	Mandard .	
1000	-11		1-1-1	
-	And a	DO BUIL	2.8.8	. 3
-		Name of Street, or other	tion (and	11

110-00	11		
200	- Marcado	and the state of t	
Trans.			
150.00			

	Personal Property of	-
1 day		
()ET		

E			
-	9	 	

1000	- from	instant being	information and in	1
1200	-			
100				

25 Max HP

3 cross Seats

15" / 20" Transom Height

1852MT

17' 9"	65
Length	Max HP
75"	20"
Beam	Transom Height
1,443 lbs. 4 people Max Capacity	4 cross Seats



15' 8.5"	30
Length	Max HP
70"	15" / 20"
Beam	Transom Height
1,000 lbs. 3 people Max Capacity	3 cross Seats

1648

5' 8.5"	30
ength	Max HP
' O''	15" / 20"
eam	Transom Height
,000 lbs. people lax Capacity	3 cross Seats

|--|

13' 8"	25
Length	Max HP
70"	15" / 20"
Beam	Transom Height
825 lbs. 4 people Max Capacity	3 cross Seats

13' 8" Length	
70'' Beam	
	-

825 lbs. 4 people Max Capacity

Image shown: 1040 Jon in Dead Grass Green



(and a	 		_		
Denser .	 -	-	_		
See 1			_		
3 F	 		_	_	
(animal g	 		_		
			_		

	-	-		54
	_			
	_	_		
-				

1440**M**

13' 8" Length	20 Max HP
59" Beam	15" Transom Height
780 lbs. 3 people Max Capacity	3 cross Seats

1240

11' 9"	10
Length	Max HP
56"	15"
Beam	Transom Height
535 lbs. 2 people Max Capacity	3 cross Seats

1040

10'	5
Length	Max HP
56"	15"
Beam	Transom Height
419 lbs. 2 people Max Capacity	3 cross Seats

SPORTTRAKTM

ALL YOUR NEEDS AT HAND. SPORTTRAK OPTIONS LET YOU MOUNT GEAR ANYWHERE ON THE PERIMETER.

Our exclusive SportTrak[™] lets you mount a wide variety of accessories along the perimeter of your Lund[®], from rod holders and downrigger brackets to drink and tool holders. Gear locks into place for worry-free trolling and easy relocation along the gunnel. Available on most Lund models.

TRAILERS

ON THE ROAD OR IN THE GARAGE, LUND TRAILERS KEEP YOUR BOAT SAFE AND SECURE.

Lund[®] offers a variety of durable, sharp-looking trailers to perfectly fit your boat and protect your investment as you journey to and from the water. Options include painted or galvanized, single- or tandem-axle, roller or bunk, and various finish options. Availability varies by model.



- **1.** Custom galvanized bunk trailer
- 2. Custom roller trailer
- **3.** Standard roller trailer (shown with optional spare tire and load guides)
- 4. Custom tandem axle bunk trailer
- 5. Standard bunk trailer (shown with optional spare tire and load guides)
- 6. Optional bow trailer step (Available in Lund Guard and Galvanized)

COLOR OPTIONS

CUSTOMIZE YOUR COLOR—ONLY WITH LUND

Lund[®] is the only major aluminum boat company to let you customize your exterior color—with hundreds of possible combinations, you can combine colors to make your boat truly yours. Visit lundboats.com and use the Build Your Boat page to visualize your color selection before you buy.

ALUMINUM EXTERIOR COLORS




FIBERGLASS EXTERIOR COLOR COMBINATIONS



SPORTSMAN COLORS


INTERIOR COLORS

dnight Sta



all Marsh & ead Grass Vetlands Fall Marsh ating









FREEBOARD

 Standard Color Optional Color Not Available 			SX S	sky XS		R XS													
	PRO-V	TYEE®	PRO-V BASS XS	pro-v musky XS	BARON®	CROSSOVER	FISHERMAN	IMPACT XS	PRO GUIDE	RENEGADE	ADVENTURE	REBEL XL	ANGLER	FURY	ALASKAN	SSV	MC	NOL	PREDATOR
FREEBOARD COLORS	i																		
Arctic White	1	1	1	1	1	1	1	1	1	1	1	1	1	1	1	•	•	_	_
Cobalt Blue	1	1	1	1	1	1	1	1	1	1	1	1	1	1	1	•	•		_
Gunmetal Metallic	1	1	1	1	1	1	1	1	1	1	1	1	1	1	1	_	_	_	_
Heritage Red	1	1	1	1	1	1	1	1	1	1	1	1	1	1	1	1	1	_	_
Black	1	1	1	1	1	1	1	1	1	1	1	1	1	1	1	1	1	_	_
Lund Fall Marsh	_	_	_	_	_	_	_	_	_		_	_	_	_	•	•	•		_
Dead Grass Green	_	_	_	_	_	_	_	_	_		_	_	_	_	_		—	1	1
Mossy Oak® Breakup	_	_	_	_	_	_	_	_	_		_	_	_	_	_		_		•
Mossy Oak Shadow Grass	_	_	_	_	_	_	_	_	_		_	_	_	_	_		_		•
Bright White	_	_	_	_	_	_	_	_	_		_	_	_	_	_		_		•
Metallic Blue	—	_	—	_	—	_	—	_	—	—	—	_	—	_	—	—	—	—	•
BOTTOM COLORS																			
Silver Stone	1	1	_		1	_	1	1	1		_	_			_		_		_
Gunmetal	_	_	_		_	1	_	_				_			_				
Aluminum Hull	_	_	_		_	_	_	_	_		_	_		1	1	1	1	_	
Arctic White	_	_	_	_	_	1	_	_	_		_	_			_		_		_
Heritage Red	_	_	_		_	_	_	_	_		_	_	_		_		_		_
Black	1	1	_	_	1	1	1	1	1		_	_	_		—		_		_
INTERIOR COLORS																			
Midnight Star	1	1	1	1	1	1	1	1	1	1	1	1	1		_		_		
Grey Fleck	-	-	-	—	-	-	-	-	-	_	•	-	-	1	1	1	1	_	-
DECAL PACKAGES																			
Lund Wetlands®	—	-	—	_	—	_	—	-	—	_	—	_	—	_	•	_	—	_	—



LUND LIFETIME LIMITED WARRANTY

LUND'S TRANSFERABLE* WARRANTY IS ONE OF THE BEST IN THE INDUSTRY

- Three-year bow-to-stern coverage. Check.
- \cdot A lifetime limited warranty on double-riveted seams, transom and flooring. You got it.
- · Handling of claims with speed, ease and our full support. Always.

GUSSY & LUND FOR THE WIN

2023 BASSMASTER CLASSIC

Lund[®] and Mercury[®] Pro Jeff "Gussy" Gustafson accomplished historic firsts as the new king of the Tennessee River winning his first Bassmaster Classic title in March of 2023. Onboard his Lund 2075 Pro-V Bass boat powered by a Mercury 250 Pro XS, Gustafson went wire-to-wire becoming the first Canadian pro and Lund-sponsored angler to win the coveted Bassmaster Classic trophy.

READ MORE



LUND APPAREL & GEAR

You wouldn't be caught in any boat but a Lund[®] while fishing your favorite waters. Now you can further look the part of a hardcore angler, thanks to Lund's extensive line of apparel.

GET YOUR GEAR



TAKING BACK

Veer^{**} is the boat brand that expands adventure on the water and makes outdoor discovery attainable for all. We make embracing the outdoors easy and spontaneous—and offer electric propulsion options to help protect the places you love. Hit the water how you choose—no maps, no rules, no limits.

VEER



Veer by Lund[®] takes the legendary brand in a whole new direction, inviting new boaters out onto the water with a fun, safe, and affordable option for endless exploration.

DISCOVER VEER



@2023 Lund Boat Company, All rights reserved. Specifications subject to change without notice. Boats may show factory and/or dealer installed options. Please see dealer for details.