









Lund offers boats of legendary quality that will exceed your expectations no matter what your goal is—from fishing and hunting, to working and playing.

**CORE FISHING** 

Tyee® GL Tyee® Pro-V Pro-V Musky XS 18 Pro-V GL 22 Pro Guide 24 Fisherman Rebel XL Angler Fury

BASS & CRAPPIE Pro-V Bass XS 33

FISHING & SPORT

Crossover XS Impact XS Sport 40 Impact XS SS Adventure

UTILITY & HUNTING

Alaskan

**EXTRAS** 

Youth Angling Tops & Covers Trailers 60 SportTrak™ Seating

Fiberglass Color Chart Comparisons

MORE DETAILS

Engines Fish Camp Warranty Apparel & Gear 71





### LEGENDARY BOATS **BUILT FOR THE AGES**

Since Howard Lund built his first boat in 1948, Lund has been creating experiences that define fishing culture. Our boats have made it all possible the big fish landed, memorable times with family, and epic days on the water.

Through the years, the Lund philosophy has remained the same: build the finest quality boats for maximum fishability in any condition.

That's what it's all about—boats that maintain their integrity for a lifetime of fishing experiences."

Lindner's Angling Edge

## A HISTORY OF EPIC FISHABILITY

From the early days, Lund has prioritized quality. Through more than seven decades of design and manufacturing innovations, the company has stay committed to fulfilling the promise of our founder: build boats that last.

Look around the next time you're on the water, and you're bound to see Lund boats from across the decades.

Mark my words: you'll be seeing many more Lund boats on the water every year. A Lund boat is a sound investment that holds its value."

- Howard Lund in 1964













**Inland Marine** Corporation places an order for 50 boats

**Howard Lund** builds his first aluminum hunting boat in 1948

Company is reincorporated as Lund Metal Craft in 1961

**Model lineup** expands to include runabouts like the 17' Water King

Company has

15 employees

in 1957

Expanded fleet now includes both aluminum and fiberglass boats

Shell Lake **Boat Company** is acquired, fiberglass model

Bigger and better: cuddies and sailboats to the lineup are added to

> **Both fishing** and runabout models gain reputation for safety and stability

The first flatfloor aluminum fishing boat debuts in 1975

Al Lindner joins **Lund Pro-Staff** in 1975

the lineup

In 1979, the launch of the Tyee offers both fishing and recreation features

Shell Lake plant

command console debuts in Aluminum the 1988 innovation takes precedence with Pro-V tiller the closure of the

> **Howard Lund** retires in 1981 and Minstar steps in as parent company

> > Several models are introduced, including the Pro-V. Baron. Rebel and Alaskan

Models introduced as part of 50th Anniversary include the 2025 Pro-V Mr. Walleye tiller

New ProLong livewells offered in several 1994

Demand for increased storage spurs the introduction of the center in-floor rod locker in 2001

Innovations like the IPS hull prepare the company for success in the new millennium

**New York Mills** facility grows to 250.000 sa. ft. by 1998

SportTrak system allows for versatile placement of rod holders and other accessories

Fiberglass models return to the lineup in 2008 - featuring Lund's trademarked IPS2 hull

Brunswick Corporation acquires Lund in 2004

Cockpit advances allow for flush-mount electronics

Industry's

launches

in 2012

first online

boat-builder

Impact and Crossover models meet the needs of families who enjoy both fishing and fun Lund brings the iconic Fisherman back into the lineup in 2022

Introduction of purpose boats

Bass models like the award-winning Renegade extend Lund's marketability in the south

> Maximum use of space is the hallmark of the redesigned 2023 Pro-V

6 LUNDBOATS.COM





### THE LUND DIFFERENCE

F.I.S.H. stands for the four premium attributes found on all Lund® boats. From the attention to detail of our Fit and Finish to the precise performance of the IPS Hull, to optimized Storage for tackle and gear and maximized High Resale value, every Lund packs in the features that have kept anglers and families coming back for more than seven decades.

FIT AND FINISH

Meticulous craftsmanship from design to production yields high-quality boats.

IPS HULL

Integrated Power Strake (IPS®) hulls plane fast, run dry and smooth, and maintain superior stability.

STORAGE

Optimized, protected storage in all available space lets you pack everything you need.

HIGH RESALE

One of the highest resale values in fishing boats with Lund's Lifetime Limited Warranty.

**LEARN MORE AT LUNDBOATS.COM** 




### FIT AND FINISH

Lund® boats are built with the attention to detail that only experience can impart. For 75 years, they have been built in New York Mills, MN by generations of boat-building families, and the quality can be seen in every boat that leaves the plant. Hand-selected raw materials like marine-grade 5052 aluminum, premium UV-resistant vinyl upholstery and automotivegrade paint finishes provide a lifetime of great looks and durability.



### **IPS HULL**

Lund's exclusive Integrated Power Strake® hulls plane fast, run dry and smooth, and provide comfort, stability, and unmatched cornering ability. The flat center pad at the stern delivers non-turbulent water to the prop and reduces bow lift. The pronounced center keel keeps your boat tracking true and helps it react instantly. The reverse chines reduce spray and enhance performance in all water conditions.



### STORAGE

Generous storage throughout every Lund maximizes space for your specific on-the-water activity. Organize your day with extended rod storage, massive livewells, weather-resistant gear storage, and our versatile SportTrak™ gunnel system.



### **HIGH VALUE**

The ultimate proof of quality is the perennially high resale value of Lund boats. Often, used prices are quite close to new—if you can even find a used Lund. This is due to the confidence boaters have in the proven durability of the legendary Lund brand. Many Lund owners never sell their boats—choosing instead to pass them down to future generations.

LUNDBOATS.COM 9



# CORE FISHING

### **LEGENDARY FISHING FOR 75 YEARS**

Since the beginning, Lund® has been synonymous with rugged durability and superior fishability. From the agile 14' Fury to the formidable 23' Baron, there's a Lund for Southern sloughs, the Great Lakes and everything between.

**FURY** 

PRO-V MUSKY XS **BARON®** REBEL XL TYEE® GL PRO-V GL **ANGLER** 

**TYEE®** PRO GUIDE

PRO-V FISHERMAN

**BUILD YOUR BOAT AT LUNDBOATS.COM** 

### BARON®

2275

This fishing boat has more of everything—storage, fishing features, power and seating—which translates to more fish in the boat and family fun on the water.



- **1.** In-floor rod storage for 10 rods: (5) 9', (5) 8' 6"
- **2.** Aft platform provides comfortable flip-up seating
- **3.** Walk-way storage offers convenient and easy access for smaller items.



**FIBERGLASS** 

### TYEE GL

189

As a premium fishing and familypleasing machine, the fiberglass Tyee GL balances professional angling features with recreational amenities to satisfy the whole crew.



- 1. Optional ski pylon
- 2. Optional comfort bow cushions
- **3.** Center rod storage







IPS <sup>6</sup>	Length	Beam	Maximum HP	Maximum Capacity	Transom Height	Fuel	Livewell Systems	Maximum Rod Storage	Seats
2275 BARON	22' 9"	102"	400	2,950 lbs. 12 people	25"	70 gal	Bow 25"/9 gal Aft 38"/24 gal	10'	4



227	-
221	2

IPS <sup>6</sup>	Length	Beam	Maximum HP	Maximum Capacity	Transom Height	Fuel	Livewell Systems	Maximum Rod Storage	Seats
189 TYEE GL	18' 9"	102"	200	1,900 lbs. 8 people	25"	41 gal	Bow 21"/9 gal Aft 31"/16 gal	7'	3



**189 TYEE GL** 

12 BUILD YOUR BARON ON LUNDBOATS.COM 13







- **2.** Added storage capacity below aft jump seats
- **3.** In-floor lockable rod storage holds 10 rods: (4) 8', (6) 7' 6"
- Roomy custom console offers easy-to-read gauges and accommodates electronics and personal items









2075

IPS <sup>8</sup>	Length	Beam	Maximum HP	Maximum Capacity	Transom Height	Fuel	Livewell Systems	Maximum Rod Storage	Seats
2075 TYEE	20' 8"	99.5"	250	2,350 lbs. 9 people	25"	50 gal	Bow 25"/9 gal Aft 38"/24 gal	9'	4
1975 TYEE	19' 10"	98"	225	2,150 lbs. 9 people	25"	40 gal	Bow 25"/9 gal Aft 38"/24 gal	9'	3
1875 TYEE	18' 10"	98"	200	1,950 lbs. 8 people	25"	40 gal	Bow 25"/9 gal Aft 38"/24 gal	8'	3

### PRO-V

2175 | 2075 | 1975 | 1875





Since its debut 35 years ago, Lund's flagship fishing boat has set the standard for big-water angling. Now with an upgraded console, integrated jump seats and more usable space, the redesigned Pro-V is tougher and more comfortable than ever.

IPS*	Length	Beam	Maximum HP	Maximum Capacity	Transom Height	Fuel	Livewell Systems	Maximum Rod Storage	Seats
2175 PRO-V	21' 10"	102"	400	2,200 lbs. / 9 people	25"	65 gal	Bow 28"/14 gal Aft 44"/31 gal	יוו	4
2075 PRO-V	20' 10"	102"	300	2,100 lbs. / 9 people	25"	62 gal	Bow 28"/14 gal Aft 44"/31 gal	10'	4
1975 PRO-V	19' 10"	100"	225	2,000 lbs. / 8 people	25"	51 gal	Bow 28"/14 gal Aft 44"/31 gal	10'	4
1875 PRO-V	18' 11"	100"	200	1,800 lbs. / 8 people	25"	51 gal	Bow 28"/14 gal Aft 44"/31 gal	9'	3




- 1. Massive bow and aft livewells with
- 2. Command console with mounting space for dual locators
- **3.** Comfortable aft jump seats
- 4. Lockable 3-tiered center rod storage











BUILD YOUR PRO-V ON LUNDBOATS.COM 17



## PRO-V MUSKY XS

2075 | 1875

Built to master the fish of 10,000 casts, the Pro-V Musky features massive casting decks, custom musky-lure storage and generous rod boxes so you can land the ultimate trophy.













- 2. Command console
- 3. Lockable center rod storage
- **4.** Bow starboard storage for all your gear






2075 Pro-V Musky XS in Gunmetal with optional raised Chrome Lund logo



2075 XS

IPS*	Length	Beam	Maximum HP	Maximum Capacity	Transom Height	Fuel	Livewell Systems	Maximum Rod Storage	Seats
2075 PRO-V MUSKY XS	20'10"	96"	250	1,800 lbs. 5 people	25"	49 gal	Aft 36"/28 gal	10'	2 + 1 bike
1875 PRO-V MUSKY XS	18' 9"	96"	200	1,650 lbs. 5 people	25"	39 gal	Aft 36"/28 gal	9'	2 + 1 bike









189 GL

(PS <sup>0</sup>	Length	Beam	Maximum HP	Maximum Capacity	Transom Height	Fuel	Livewell Systems	Maximum Rod Storage	Seats
219 PRO-V GL	21' 9"	102"	400	2,150 lbs. 8 people	25"	65 gal	Bow 30"/20 gal Aft 51"/33 gal	9'	4
189 PRO-V GL	18' 9"	102"	200	1,900 lbs. 6 people	25"	41 gal	Bow 24"/12 gal Aft 46"/22 gal	8'	3







- 2. Command console
- **3.** Aft 51"/33 gallon ProLong Plus Livewell/Baitwell (219)












### 1. Versatile aft deck features a large livewell and deep storage

- 2. In-deck bow storage holds anything you need (1775 shown)
- **3.** Starboard locker adds storage for 5 additional rods (1875/2075)
- **4.** Deep and plentiful bow storage (1875/2075)







## PRO GUIDE 2075 | 1875 | 1775



The finest tiller-drive fishing boats on the market, the Pro Guide family offers precise control, roomy interiors and the fishing features to bring success to any fishing adventure.

		Length	Beam	Maximum HP	Maximum Capacity	Transom Height	Fuel	Livewell Systems	Maximum Rod Storage	Seats
2075 PRO GUIDE	IPS <sup>6</sup>	20' 9"	93"	250	2,000 lbs. 6 people	25"	43 gal	Bow 27"/11 gal Aft 42"/22 gal	9' 6"	3
1875 PRO GUIDE	IPS <sup>6</sup>	18' 10"	93"	90	1,650 lbs. 6 people	25"	35 gal	Bow 27"/11 gal Aft 42"/22 gal	9'	3
1775 PRO GUIDE	IPS	17' 10"	87"	75	1,400 lbs. 6 people	20"	21 gal	Aft 37"/16 gal	7' 5"	2









2075

1875

IPS	Length	Beam	Maximum HP	Maximum Capacity	Transom Height	Fuel	Livewell Systems	Maximum Rod Storage	Seats
2075 FISHERMAN	20' 10"	99"	200	2,200 lbs. 9 people	25"	40 gal	Aft 35"/18 gal	10'	2
1875 FISHERMAN	18' 10"	99"	150	1,950 lbs. 8 people	25"	32 gal	Aft 35"/18 gal	8' 2"	2



- 1. Wide gunnels for downriggermounts, with storage inside

  2. Dual flip-up jump seats for adde
  - **2.** Dual flip-up jump seats for added crew capacity
  - 3. Bow deck rod and tackle storage



### REBEL XL



The ultimate 16' fishing boat brings features of the larger Lund® boats into a more compact, affordable package for fishing fanatics.

SPURI	23	

IPS	Length	Beam	Maximum HP	Maximum Capacity	Transom Height	Fuel	Livewell Systems	Maximum Rod Storage	Seats
1650 REBEL XL SPORT	16' 7"	85"	90	1,350 lbs. 6 people	20"	19 gal	Bow 37"/16 gal	7' 6"	3
1650 REBEL XL SS	16' 7"	85"	75	1,350 lbs. 6 people	20"	19 gal	Bow 37"/16 gal	7' 6"	3
1650 REBEL XL TILLER	16' 7"	85"	60	1,350 lbs. 6 people	20"	19 gal	Bow 37"/16 gal	7' 6"	3





- Add versatility with optional aft platform flip seats
- 2. Command console with analog gauges
- **3.** Aerated 16-gal. bow livewell with bait bucket holder
- **4.** Generous bow deck storage



**1650 SPORT** 



1650 S



1650 TILLER







- 1. Command console (SS/Sport only)
- 2. Aft fuel storage with removable 6.5 gallon tank (optional 2nd tank)
- 3. 16-Gallon, 37" bow livewell
- **4.** Lockable port rod locker (8' 9")



1650 SPORT



1650



1650 TILLER





Designed to fish, the Angler is small enough for shallow coves but sized right to handle big water as well. Available in Tiller, SS (side console), and Sport (full windshield) versions.



IPS	Length	Beam	Maximum HP	Maximum Capacity	Transom Height	Fuel	Livewell Systems	Maximum Rod Storage	Seats
1650 ANGLER SPORT	16' 5"	80.5"	60	1,250 lbs. 5 people	20"	Portable: 6.5 gal (Optional 2nd tank)	Bow 37"/16 gal	Port: 8' 9" Starboard: 7' 6"	2
1650 ANGLER SS	16' 5"	80.5"	50	1,250 lbs. 5 people	20"	Portable: 6.5 gal (Optional 2nd tank)	Bow 37"/16 gal	Port: 8' 9" Starboard: 7' 6"	2
1650 ANGLER TILLER	16' 5"	80.5"	50	1,250 lbs. 5 people	20"	Portable: 6.5 gal (Optional 2nd tank)	Bow 37"/16 gal	Port: 8' 9" Starboard: 7' 6"	2







30 BUILD YOUR FURY ON LUNDBOATS.COM









1600 SS

1600 TILLER

1400 SS

1400 TILLER

IPS	Length	Beam	Maximum HP	Maximum Capacity	Transom Height	Livewell Systems	Maximum Rod Storage	Seats
1600 FURY SS	16' 2"	73.5"	40	1,200 lbs. 5 people	20"	Bow 35"/11 gal	7'6"	2
1600 FURY TILLER	16' 2"	73.5"	40	1,200 lbs. 5 people	20"	Bow 35"/11 gal	7'6"	2
1400 FURY SS	14' 9"	69.5"	30	1,080 lbs. 4 people	20"	Bow 35"/11 gal	7'	2
1400 FURY TILLER	14' 9"	69.5"	30	1,080 lbs. 4 people	20"	Bow 35"/11 gal	7'	2



1400 Fury Tiller in Cobalt Blue with standard graphics





- Command console with optional windscreen
- 2. Easy-reach cockpit rod storage
- 3. Aerated bow deck livewell





## BASS & CRAPPIE

### **SPECIALIZED TO PURSUE YOUR FAVORITE SPECIES**

Bass and crappie anglers have specific needs in a boat—shallow draft, roomy interiors, large livewells, and plenty of rod and tackle storage. Lund® bass and crappie boats provide all that and more, plus the legendary durability and reliability that has made Lund the most respected name in aluminum boats.

PRO-V® BASS XS

RENEGADE

**BUILD YOUR BOAT AT LUNDBOATS.COM** 

## PRO-V BASS XS

2075 | 1875

For the hardcore bass angler that prefers the agility of an aluminum boat, the Pro-V Bass brings it all to the table—a quick hole shot, shallow-water ability, generous rod storage and massive deck space.







- 1. Center rod storage holds up to
- 2. Aerated, recirculated 28-gallon, 36" livewell with pump-out
- 3. Improved graph-mounting capability on command console



IPS <sup>6</sup>	Length	Beam	Maximum HP	Maximum Capacity	Transom Height	Fuel	Livewell Systems	Maximum Rod Storage	Seats
2075 PRO-V BASS XS	20' 10"	96"	250	1,800 lbs. 5 people	25"	49 gal	Aft 36"/28 gal	10'	2 + 1 bike
1875 PRO-V BASS XS	18' 9"	96"	200	1,650 lbs. 5 people	25"	39 gal	Aft 36"/28 gal	9'	2 + 1 bike





32 LUNDBOATS.COM BUILD YOUR PRO-V BASS XS ON LUNDBOATS.COM 33

### RENEGADE

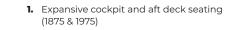
1975 | 1875 | 1775

The Renegade is a multi-species Mod-V fishing machine with an industry-first four-seat cockpit (1875 & 1975), loads of rod and tackle storage, a massive bow deck, and a smooth, dry ride.









- **2.** LundGuard flooring option and gasketed storage to mitigate water entry
- **3.** Aft deck cooler and storage compartments with drains
- **4.** Lockable bow deck rod storage







1775

IPS	Length	Beam	Maximum HP	Maximum Capacity	Transom Height	Fuel	Livewell Systems	Maximum Rod Storage	Seats
1975 RENEGADE	19' 9"	95"	150	1,500 lbs. 5 people	20"	32 gal	Aft 36"/28 gal	10' 6"	4
1875 RENEGADE	18' 9"	95"	115	1,400 lbs. 5 people	20"	32 gal	Aft 36"/28 gal	9' 6"	4
1775 RENEGADE	17' 9"	95"	90	1,225 lbs. 4 people	20"	22 gal	Aft 36"/28 gal	8' 1"	2



## FISHING 6 SPORT

### **FAMILY FUN & FISHING MEMORIES COME STANDARD**

For families that include die-hard anglers and lake-loving adventurers, the versatile Fishing & Sport series combine livewells and rod storage for anglers with bow cushion and ski pylon options for fun-seekers, making sure everyone has the time of their lives.

**CROSSOVER XS** 

**IMPACT XS** 

**ADVENTURE** 

**BUILD YOUR BOAT AT LUNDBOATS.COM** 

### CROSSOVER XS

1875 | 1775

A boat for everyone, the Crossover gives your family generous in-floor storage for wakeboards and skis in addition to the fishing features Lund is known for.

1875 Crossover XS in Black / Arctic White / Blue graphics with optional raised Black Lund logo

IPS	Length	Beam	Maximum HP	Maximum Capacity	Transom Height	Fuel	Livewell Systems	Maximum Rod Storage	Seats
1875 CROSSOVER XS	18' 10"	95"	175	1,800 lbs. 8 people	25"	35 gal	Aft 38"/24 gal	8' 6"	3
1775 CROSSOVER XS	17' 10"	95"	150	1,750 lbs. 7 people	25"	28 gal	Aft 38"/24 gal	7' 6"	3





- 1. Optional bucket seat
- 2. Lockable center rod storage
- 3. 24-gal., 38" aerated aft livewell
- 4. Optional full-width aft sun pad





### **CUSTOMIZE YOUR CROSSOVER COLORS**

The Crossover XS series is available in dozens of striking new color combinations, with exciting new graphics packages. Customize one in your style today at lundboats.com.







### IMPACT XS SPORT

2025 | 1875 | 1775

A full-width windshield, dual jump seats, ski pylon, and more fishing features than you can shake a walleye rod at make the Impact XS a family fishing and fun favorite.

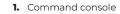












- **2.** Lockable center rod storage with tube organizers
- 3. Add seating with optional bow multi-base
- Aft deck jump seats, sun pad (optional), and ski pylon (optional)









		Length	Beam	Maximum HP	Maximum Capacity	Transom Height	Fuel	Livewell Systems	Maximum Rod Storage	Seats
2025 IMPACT XS	(PS	20' 2"	96"	200	2,000 lbs. 8 people	25"	46 gal	Bow 27"/11 gal Aft 38"/24 gal	8' 6"	4
1875 IMPACT XS	IPS	18' 11"	96"	150	1,800 lbs. 7 people	25"	36 gal	Bow 27"/11 gal Aft 38"/24 gal	8' 6"	3
1775 IMPACT XS	IPS	17' 11"	96"	125	1,700 lbs. 6 people	25"	30 gal	Bow 27"/11 gal Aft 38"/24 gal	8'	2









1775

IPS	Length	Beam	Maximum HP	Maximum Capacity	Transom Height	Fuel	Livewell Systems	Maximum Rod Storage	Seats
1875 IMPACT XS SS	18' 11"	96"	150	1,800 lbs. 7 people	25"	36 gal	Bow 27"/11 gal Aft 38"/24 gal	8' 6"	3
1775 IMPACT XS SS	וו י7ו"	96"	125	1,700 lbs. 6 people	25"	30 gal	Bow 27"/11 gal Aft 38"/24 gal	8'	2



- **1.** Easy-to-drive side-console steering with room for electronics
- **2.** Dual flip-up jump seats for added crew capacity
- **3.** Lockable center rod storage with tube organizers



### ADVENTURE

1775 | 1675

Fishing, skiing, tubing, trolling—the Adventure series brings it all to the table. Fishing features and recreational elements—like an optional deck sun pad—give your family extreme flexibility.











1775 SPORT

1775 SS

**1675 SPORT** 

1675 SS

IPS	Length	Beam	Maximum HP	Maximum Capacity	Transom Height	Fuel	Livewell Systems	Maximum Rod Storage	Seats
1775 ADVENTURE SPORT	17' 10"	87"	115	1,400 lbs. 6 people	20"	21 gal	Aft 37"/23 gal	7' 5"	2
1775 ADVENTURE SS	17' 10"	87"	90	1,400 lbs. 6 people	20"	21 gal	Aft 37"/23 gal	7' 5"	2
1675 ADVENTURE SPORT	16' 10"	87"	90	1,350 lbs. 6 people	20"	21 gal	Aft 37"/23 gal	7' 5"	2
1675 ADVENTURE SS	16' 10"	87"	90	1,350 lbs. 6 people	20"	21 gal	Aft 37"/23 gal	7' 5"	2



- 1. Bow storage holds all your gear
- 2. Aft jump seats (standard), boarding ladder (optional), and ski pylon (optional) maximize opportunities for on-the-water fun
- **3.** Command console and full windshield (Sport model only)





## UTILITY & HUNTING

### HARD-WORKING BOATS FROM RESORT TO DEER CAMP

Whether you are hauling supplies or hunting ducks, there's a Lund® boat to get the job done. They're built tough to last through years of hunts and utility work, and are always a reliable partner on the water. These durable watercraft are great for resorts, campsites, and fish camps, too.

PREDATOR SSV

NOL ALASKAN

**BUILD YOUR BOAT AT LUNDBOATS.COM** 

### PREDATOR SS | CC

All-welded and ready for anything, the durable and versatile Predator Side and Center Console boats are ready to fish, hunt and work as hard as you do.

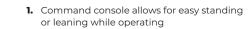








2070 SS



- **2.** Optional rod/gun holder keeps everything within reach
- 3. Bow features 23-gallon livewell
- **4.** Bow provides plenty of casting space





1870 CC



2070 CC 1870 SS

	Length	Beam	Maximum HP	Maximum Capacity	Transom Height	Fuel	Livewell Systems	Maximum Rod Storage	Seats
2070 PREDATOR SS	20'	96"	150	1,762 lbs. / 7 people	20"	20 gal	Bow 43"/23 gal	9' 6"	3
2070 PREDATOR CC	20'	96"	150	1,762 lbs. / 7 people	20"	20 gal	Bow 43"/23 gal	9' 6"	2
1870 PREDATOR SS	18'	96"	90	1,478 lbs. / 7 people	20"	20 gal	Bow 43"/23 gal	8' 6"	3
1870 PREDATOR CC	18'	96"	90	1,478 lbs. / 7 people	20"	20 gal	Bow 43"/23 gal	8' 6"	2
1760 PREDATOR SS	17'	85"	75	1,228 lbs. / 5 people	20"	20 gal	Bow 31"/18 gal	7' 6"	3

### PREDATOR

TILLER

Ideal for remote fish camps and general utility work, the Predator Tiller is great for transporting people and gear in the backwoods.



ALASKAN

TILLER

Known for toughness and versatility, the Lund Alaskan fishing and hunting boat is ready for duty in the most extreme environments.



- Side rod and navigation light storage keeps everything out of the way
- **2.** Swivel seating provides all-day comfort
- **3.** Bow features aerated livewell/ baitwell and ample storage







- **1.** Port storage offers generous space for all your gear
- 2. Port cockpit rod storage
- **3.** Dual bow storage compartments (2000 shown)





	Length	Beam	Maximum HP	Maximum Capacity	Transom Height	Livewell Systems	Maximum Rod Storage	Seats
1870 PREDATOR TILLER	18'	96"	75	1,574 lbs. 6 people	20"	Bow 43"/23 gal	9' 6"	2
1760 PREDATOR TILLER	17'	85"	60	1,209 lbs. 5 people	20"	Bow 31"/18 gal	8' 6"	2
1660 PREDATOR TILLER	16'	85"	50	1,009 lbs. 4 people	20"	Bow 31"/18 gal	7' 6"	2



1870 TILLER

	Length	Beam	Maximum HP	Maximum Capacity	Transom Height	Fuel	Livewell Systems	Maximum Rod Storage	Seats
2000 TILLER	20' 6"	90.5"	150	2,150 lbs. 7 people	25"	29 gal	Bow 40"/18 gal	9'	3
1800 TILLER	18' 9"	83"	75	1,600 lbs. 7 people	20"	20 gal	Port 46"/13 gal	8' 6"	2
1600 TILLER	16' 10"	81"	60	1,350 lbs. 6 people	20"	20 gal	Port 46"/13 gal	7'	2



2000 TILLER

50 BUILD YOUR PREDATOR TILLER ON LUNDBOATS.COM 51













2000 SPORT

2000 SS

SPORT

1800 SS

1600 SS

	Length	Beam	Maximum HP	Maximum Capacity	Transom Height	Fuel	Livewell Sys- tems	Maximum Rod Storage	Seats
2000 ALASKAN SPORT	20' 6"	90.5"	150	2,150 lbs. / 7 people	25"	29 gal	Bow 40"/18 gal	9'	3
2000 ALASKAN SS	20' 6"	90.5"	150	2,150 lbs. / 7 people	25"	29 gal	Bow 40"/18 gal	9'	3
1800 ALASKAN SPORT	18' 9"	83"	90	1,600 lbs. / 7 people	20"	20 gal	Port 46"/13 gal	8' 6"	2
1800 ALASKAN SS	18' 9"	83"	90	1,600 lbs. / 7 people	20"	20 gal	Port 46"/13 gal	8' 6"	2
1600 ALASKAN SS	16' 10"	81"	75	1,350 lbs. / 6 people	20"	20 gal	Port 46"/13 gal	7'	2



- 1. 13-gallon port livewell with baitwell (1800/1600 shown)
- **2.** Add versatility with optional bow multi base.
- 3. Optional composite interior



### WC 16 | 14 | 12

With a no-frills functionality, these smaller, easy-to-own Deep-V fishing boats are a popular choice for camping, hunting and fishing.



SSV

18 | 16 | 14

Ideal for remote fish camps and general utility work, the SSV is great for transporting people and gear and for walleye, musky and bass fishing.



- Simple but refined tiller control area
- 2. Heavy-duty aluminum motor plate
- **3.** Oarlocks and durable gunnels can take a pounding



- Optional SS console allows for enhanced steering wheel control
- 2. Optional raised bow storage packs it all in (16 and 18 only)
- **3.** Optional drop-in floor creates more casting room



	Length	Beam	Maximum HP	Maximum Capacity	Transom Height	Seats
WC 16	16' 2"	72"	25	1,150 lbs. / 5 people	15" / 20"	3 cross, 2 modified split
WC 14	14' 6"	69"	25	1,000 lbs. / 4 people	15" / 20"	2 cross, 2 modified split
WC 12	12' 1"	61"	15	700 lbs. / 3 people	15"	2 cross, 2 modified split



	Length	Beam	Maximum HP	Maximum Capacity	Transom Height	Seats
SSV 18	18' 4"	76"	60	1,500 lbs. / 7 people	20"	2 cross, 2 modified split
SSV 16	16' 2"	72"	40	1,100 lbs. (15") / 5 people 1,200 lbs. (20") / 6 people	15" / 20"	2 cross, 2 modified split
SSV 14	14' 2"	70"	30	915 lbs. (15") / 4 people 1,020 lbs. (20") /4 people	15" / 20"	2 cross, 2 modified split



16

54 BUILD YOUR WC ON LUNDBOATS.COM 55

### JON 10 TO 18 FEET

The classic flat-bottomed Jon is perhaps the most widely used boat worldwide, and Lund® takes pride in building jon boats that last.







## ANGLING FOR THE FUTURE

As a result of Lund's support, the Minnesota Student
Angler Tournament Trail has impacted thousands of young anglers since forming in 2018."

– Natalie Peterson, SATT President

### LUND STUDENT ANGLER TOURNAMENT TRAIL

At Lund, we're working to enable the next generation of anglers to take to the water.

Created in 2018, the Student Angler Tournament Trail (SATT) serves high-school-age students and is now one of the largest independent trails in the nation. Lund sponsors the jersey program and offers select discounts to student anglers and their families to make sure everyone has the ability to ignite their passion.

# TOURNAMENTS IN 2022 8 SCHOLARSHIP DOLLARS AWARDED IN 2022 \$52,000 TEAMS PARTICIPATING 100+ VOLUNTEER BOAT CAPTAINS 440

### **LUND VIRTUAL FISHING LEAGUE**

The Lund Virtual Fishing League (VFL) makes tournament fishing accessible from anywhere. Anglers as young as five years old can fish from a boat, canoe, kayak, or the shore on whatever lake they choose.

56 BUILD YOUR JON ON LUNDBOATS.COM 57

### TOPS & COVERS

### TRAILERS







Protecting your boat from the harsh elements when it's not being used is critical to its longevity, and a quality cover is worth every penny. Lund® offers travel and mooring covers, Bimini tops, sport tops and complete top sets for a variety of models.



durable, sharp-looking trailers to perfectly fit your boat and protect your investment as you journey to and from the water. Options include painted or galvanized, single- or tandem-axle, roller or bunk, and various finish options. Availability varies by model.



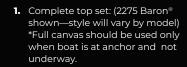




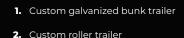








- 2. Travel Cover (Fury shown)
- 3. Sport Top (Full windshield models only. Adventure shown.)
- 4. Mooring Cover
- 5. Bimini Top (Adventure SS shown)
- 6. Travel Cover (Pro-V shown)



3. Custom tandem axle

bunk trailer

- 4. Standard bunk trailer (shown with optional spare tire and load guides)
- 5. Standard roller trailer (shown with optional spare tire and load guides)





### SPORTTRAK

### SEATING















### ALL YOUR NEEDS AT HAND. SPORTTRAK OPTIONS LET YOU **MOUNT GEAR ANYWHERE ON** THE PERIMETER.

Our exclusive SportTrak™ lets you mount a wide variety of accessories along the perimeter of your Lund®, from rod holders and downrigger brackets to drink and tool holders. Gear locks into place for worry-free trolling and easy relocation along the gunnel. Available on most Lund models.

- 1. Straight downrigger bracket
- 2. Angled downrigger bracket (available on most aluminum
- 3. Qwik-Clip angled bracket rod holder with optional extension
- **4.** Qwik-Clip straight bracket rod holder with optional extension
- 5. Qwik-Clip drink holder
- 6. Qwik-Clip tool and lure holder
- 7. Qwik-Clip fender and drift sock or bumper holder attachment bracket with strap

### DISCOVER COMFORTABLE AND **DURABLE SEATING OPTIONS.**

Lund® seating is known as the most comfortable in the industry. Each seat is designed to be resilient and comfortable perfect for cradling you in place in the unforgiving waters of the north.

A range of helm and passenger options are available to customize your boat. Bow deck fillers and flip-up aft jump seats offer an enhanced experience for the entire family.







Pro Ride seat



Crossover bucket seat (optional)



Suspension seat (optional)








- 1. Aft flip bench with seats open
  - 2. Aft flip bench with seats closed (Rebel XL)

(Rebel XL)

- 3. Aft flip bench in down position with space for additional seating (Rebel XL)
- 4. Bow cushions Crossover (shown), Tyee®, Impact XS Sport, Fisherman, Baron, Pro-V, Adventure Sport
- 5. Aft flip-up seat Pro-V (shown), Tyee, Impact XS, Fisherman, Baron, Adventure








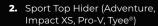
### ALUMINUM OPTIONS

From premium electronics to ski tow pylons, battery chargers to keel guards, Lund® options cover every need you may possibly have on the water. Fish-finding, convenience and protection features improve your experience and ensure that when you hit the lake, you're ready to fish or play.











4. Bow baitwell (Impact XS, 1875 and 2075 Pro Guide)

5. Port rod tubes (Impact XS)

6. Splash pan inserts (Pro-V, Adventure)

7. Bow rock guard

8. Panther power steering

9. Snap-in carpet

**10.** Snap-in MarineMat<sup>™</sup>

11. Composite flooring (Alaskan)

12. Raw water washdown sprayer (Pro-V, Tyee, 2075 Pro Guide, 2025 Impact XS)

13. Battery charger

14. Under console drawer (Impact XS, Crossover XS)

















### FIBERGLASS OPTIONS

Lund® fiberglass boats are customizable with numerous options. including durable trailers, protective covers, advanced electronics, enhanced storage, and comfortable seating. A range of stunning colors are also available to complement your Lund.













- 1. Optional full canvas (Full canvas enclosure should be used only when boat is at anchor and not underway.)
- 2. MarineMat<sup>™</sup> (189 GL)
- **3.** Optional sport top
- 4. Aft storage pod (219, 202 and 189 Pro-V GL only)
- 5. Optional ski pylon
- 6. Tandem trailer with diamond plate fender

### COLOR OPTIONS

### **CUSTOMIZE YOUR COLOR—ONLY WITH LUND**


Lund® is the only major aluminum boat company to let you customize your exterior color—with hundreds of possible combinations, you can combine colors to make your boat truly yours. Visit lundboats.com and use the Build Your Boat page to visualize your color selection before you buy.



### **ALUMINUM EXTERIOR COLORS**



Heritage Red





Arctic White












Cobalt Blue





Gunmetal



Black



Olive Drab Green





Silver Stone

Unfinished Aluminum

### FIBERGLASS EXTERIOR COLOR COMBINATIONS



Black / Black




Burgundy / Gunmetal



INTERIOR COLORS

Gunmetal / White





Gunmetal / Black



Red / Gunmetal





Gunmetal / Blue



Blue / Blue

Red / Red



Blue / Gunmetal





White / Gunmetal




Gunmetal / Burgundy











Gunmetal / Red



White / White

### SPORTSMAN COLORS











Standard Color Optional Color Not Available	PRO-V	TYEE®	PRO-V BASS XS	PRO-V MUSKY XS	BARON®	CROSSOVER XS	FISHERMAN	IMPACT XS	PRO GUIDE	RENEGADE	ADVENTURE	REBEL XL	ANGLER	FURY	ALASKAN	<b>755</b>	MC	NOC	PREDATOR
EEBOARD COLORS																			
Arctic White	1	1	1	1	1	1	1	1	1	1	1	1	1	1	1	•	•		_
Cobalt Blue	1	1	1	1	1	1	1	1	1	1	1	1	1	1	1	•	•		_
Gunmetal Metallic	1	1	1	1	1	1	1	1	1	1	1	1	1	1	1	_	_		_
Heritage Red	1	1	1	1	1	1	1	1	1	1	1	1	1	1	1	/	1		_
Black	1	1	1	1	1	1	1	1	1	1	1	1	1	1	1	1	1		_
Olive Drab Green	_	_	_		_	_	_	_	_	_	_	_		_	_	_	_	/	_
Lund Fall Marsh	_	_	_		_	_	_	_	_	_	_	_		_	•	•	•		_
Dead Grass Green	_	_	_	_	_	_	_	_	_	_	_	_		_	_	_	_		1
Mossy Oak® Breakup	_		_		_	_	_	_	_	_	_	_			_	_	_		•
ssy Oak® Shadow Grass	_	_	_		_	_	_	_	_	_	_	_		_	_	_	_		•
OTTOM COLORS																			
Silver Stone	1	1	_		1	_	1	1	1	_	•	_		_	_	_	_		_
Gunmetal	_	_	_	_	_	1	_	_	_	_	_	_		_	_	_	_		
Aluminum Hull	_	_	_	_	_	_	_	_	_	_	_	_		1	1	1	1	_	_
Arctic White	_		_		_	1	_	_	_	_	_	_			_	_	_		_
Heritage Red	_		_		_	_	_	_	_	_	_				_	_	_		_
Black	1	1	_		1	1	1	1	1	_	_	_		_	_	_	_		
TERIOR COLORS																			
Midnight Star	1	1	1	1	1	1	1	1	1	1	1	1	1				_		
Grey Fleck	_	_	_		_	_	_	_	_		_	_		1	1	1	1		_
ECAL PACKAGES																			
Lund Wetlands®	_		_	_						_		_	-	_	•	_	_	-	

### STANDARD & OPTIONAL EQUIPMENT

View and compare Lund® aluminum and fiberglass boats at a glance in one handy chart.

<ul><li>✓ Standard Feature</li><li>Optional Equipment</li></ul>	PRO-V	PRO-V BASS XS	PRO-V MUSKY XS	PRO-V GL	BARON®	TYEE*	TYEE" GL	CROSSOVER	FISHERMAN	IMPACT XS
CONVENIENCE										
Add-on Rear Flip Seats	na	na	na	na	na	na	na	na	na	na
Integrated Rear Jump Seats	1	1	/	na	1	V	✓	1	1	/
Livewell Pump Out	1	1	✓	1	na	na	na	na	na	na
ProRide Seats	1	/	<b>√</b>	/	/	<b>√</b>	✓	/	•	•
AirRide Pedestals	1	na	na	189 - <b>√</b> 219 - <b>√</b>	1	18/19 - <b>√</b> 20 - <b>√</b>	1	•	•	•
Solid Pedestals	na	na	na	na	na	na	na	1	1	1
Bow Cushion	•	na	na	na	•	18/19/20 - opt	•	•	•	SS - na Sport - ●
Travel Cover	•	•	•	•	•	•	•	•	•	•
Twin-Plated Bow	1	/	✓	na	/	✓	na	1	/	1
Washdown System	•	na	na	•	•	20 - •	na	na	•	2025 - ●
Fire Extinguisher	1	1	✓	1	1	<b>√</b>	1	•	•	•
Stereo	1	/	1	/	1	✓	1	1	•	•
Horn	1	1	<b>√</b>	1	1	✓	<b>√</b>	1	1	1

### STANDARD & OPTIONAL EQUIPMENT

View and compare Lund® aluminum and fiberglass boats at a glance in one handy chart.

<ul><li>✓ Standard Feature</li><li>Optional Equipment</li></ul>	PRO GUIDE	RENEGADE	ADVENTURE	REBEL XL	FURY	ANGLER	ALASKAN	SSV, MC	PREDATOR
CONVENIENCE									
Add-on Rear Flip Seats	na	na	na	Tiller - na Sport/SS - ●	na	na	na	na	na
Integrated Rear Jump Seats	na	1775 - na 1875/1975 - 🗸	<b>✓</b>	na	na	na	na	na	na
Livewell Pump Out	na	✓	na	na	na	na	na	na	na
ProRide Seats	17 - <b>●</b> 18/20 - <b>√</b>	1775 - na 1875/1975 - 🗸	na	na	na	na	•	na	na
AirRide Pedestals	•	•	na	na	na	na	•	na	na
Solid Pedestals	✓	✓	<b>✓</b>	1	1	/	1	na	1
Bow Cushion	na	na	Sport - ● SS - na	na	na	na	na	na	na
Travel Cover	•	•	•	1	Mooring Cover - ●	•	•	Mooring Cover - ●	na
Twin-Plated Bow	✓	na	1	1	na	1	na	na	na
Washdown System	2075 - ●	na	na	na	na	na	na	na	na
Fire Extinguisher	•	•	•	•	•	•	•	na	na
Stereo	•	•	•	•	na	Sport/SS - ● Tiller - na	na	na	na
Horn	<b>✓</b>	<b>√</b>	1	1	•	1	•	na	CC & SS - <b>✓</b> Tiller - na

# PURE POWER IS STANDARD

BACKED BY THE EXPERIENCE AND STABILITY OF MERCURY MARINE® OUTBOARDS.

As part of the Mercury® family, you will experience boating backed by the strength of the largest and most advanced recreational marine engine company in the world. These quiet-running, fuel-sipping power plants are on the leading edge of marine propulsion technology, and reliability and ease of maintenance are built into every model. For full details on Mercury's non-stop technological advances, visit mercurymarine.com.

### MERCURY FOURSTROKE TECHNOLOGY

New FourStroke technology results in efficient, quiet, and powerful engines that are also the smallest and lightest in their class. These incredibly reliable outboards deliver faster planing, quicker acceleration and the peace of mind that only Mercury can bring.

### MERCURY PROP TECHNOLOGY

The world's finest engineering team in marine propulsion drives the design of Mercury propellers—the link between your boat and the water. From blazing top-end speeds to enormous pulling power, Mercury props deliver uncompromising performance. That's why the U.S. Coast Guard relies on Mercury propellers—and why you can, too.

### MERCURY SERVICE NETWORK

With thousands of Mercury dealers around the world, there are always experienced service technicians accessible to you should the need arise. Mercury Limited warranties come standard on every engine, and extended warranties are available with Mercury Product Protection service.



## FISHING CAMP

CHASE ON THE LAKE RESORT, WALKER, MN JUNE 25-28, 2023

Four days. One goal. To make you a better angler. The Ultimate Fishing Camp is an experience like no other—on-the-water seminars with Lund pros, on-the-land seminars addressing electronics and other technical aspects of boating and fishing, and the chance to network with peers and pros throughout the process. Past events have filled up quickly, so register now!

Full details and registration: UltimateFishingCamp.com or 1-855-LOA-HOOK

I can think of no better way for someone to become a better angler and start catching more fish than by attending the UFC. I learned skills and tactics in a few days that might otherwise take years to acquire."

– Kay Hawley 2022 Fish Camp Participant



### LUND LIFETIME LIMITED WARRANTY

Lund's Lifetime Limited Warranty is one of the best in the industry. From bow to stern, gunwale to gunwale, your new Lund® is backed with a transferable\* warranty—and Lund's promise that we'll make sure any claims are handled with speed, ease and our full support.

It's because Lund boats are built so well that we can afford to give you this superior warranty. We don't think you'll need it; we have that much confidence in our boats. But if you do need warranty support, you can be sure you'll have the very best in the industry.

- · Lifetime Warranty on double-riveted seams (Aluminum)
- · Lifetime Warranty on all plywood panels, related materials and labor (Aluminum)
- · Lifetime Warranty against structural hull defects (Fiberglass)
- Three-Year 100 Percent Bow-to-Stern Parts and Labor, some exclusions apply—ask your Lund dealer for details
- · Transferable\*

Lund's Three-Year Material and Workmanship Warranty is transferable\*. Ask your Lund dealer for details.





### LUND APPAREL 8 GEAR

You wouldn't be caught in any boat but a Lund® while fishing your favorite waters. Now you can further look the part of a hardcore angler, thanks to Lund's extensive line of apparel, including exclusive 75th-anniversary gear.

**GET YOUR GEAR AT LUNDBOATS.COM** 

